Features/Benefits

- Illuminated versions available
- Multiple actuator and termination styles
- Robust design
- Custom version upon request
- RoHS compliant

Specifications

Typical Applications

• Appliances

- Office equipment
- Computers and peripherals
- Off-road vehicles
- Industrial machines
- HVAC units
- Transportation



Materials

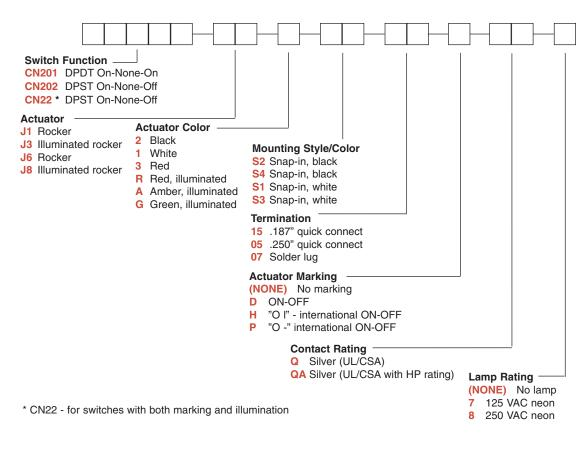
CONTACT RATING: UL/CSA: 16 AMPS @ 125 VAC, 1/8 HP; 10 AMPS @ 250 VAC, 1/3 HP. ELECTRICAL LIFE: 10,000 make and break cycles at full load. INSULATION RESISTANCE: $10^8 \Omega$ min. DIELECTRIC STRENGTH: 1,500 VRMS @ sea level. OPERATING TEMPERATURE: -20°C to +85°C HOUSING AND ACTUATOR: 6/6 nylon (UL94V-2), black, matte finish. ILLUMINATED ACTUATOR: Polycarbonate, matte finish. CENTER CONTACTS: Silver plated, copper alloy. END CONTACTS: Silver plated AgSu0₂In0₃. ALL TERMINALS: Silver plated, copper alloy.

NOTE: For the latest information regarding RoHS compliance, please go to: www.ittcannon.com/rohs.

NOTE: Specifications and materials listed above are for switches with standard options. For information on specific and custom switches, consult Customer Service Center.

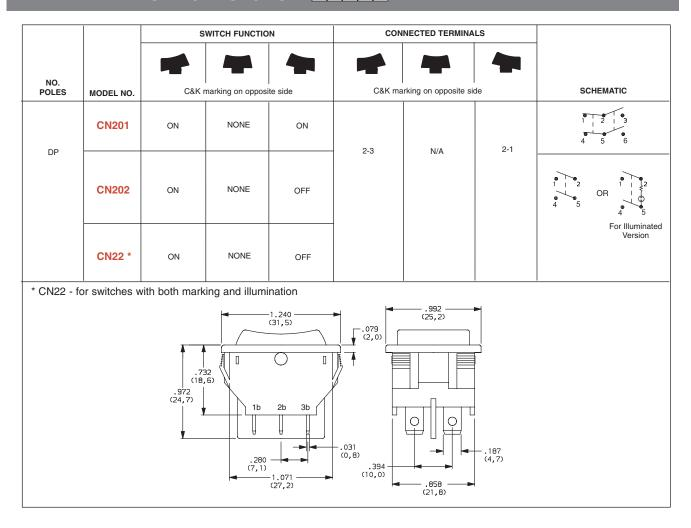
Build-A-Switch

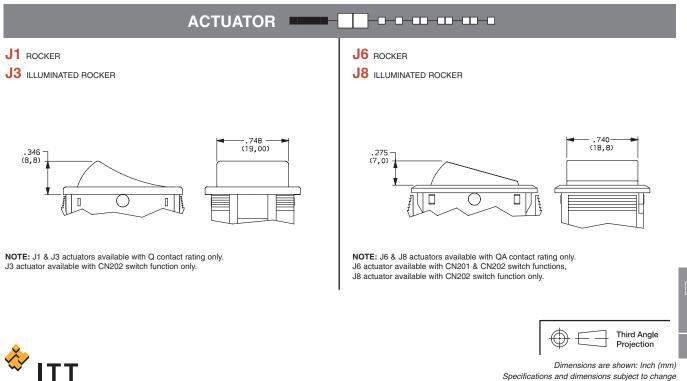
To order, simply select desired option from each category and place in the appropriate box. Available options are shown and described on pages H–99 through H–102. For additional options not shown in catalog, consult Customer Service Center.



Dimensions are shown: Inch (mm) Specifications and dimensions subject to change







SWITCH FUNCTION

Rocker

202

1 Y Y

Н

ACTUATOR COLOR

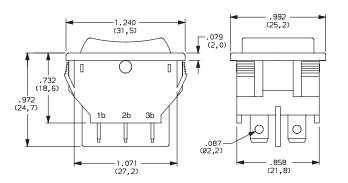
OPTION CODE	ACTUATOR COLOR	
2	BLACK	
1	WHITE	
3	RED	
R	RED, ILLUMINATED	
Α	AMBER, ILLUMINATED	
G	GREEN, ILLUMINATED	

MOUNTING STYLE/COLOR

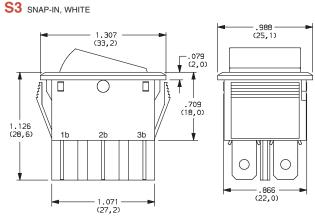
S2 SNAP-IN, BLACK

S1 SNAP-IN, WHITE





NOTE: Available with 15 termination and Q contact rating only.



NOTE: Available with 05 termination and QA contact rating only.

PANEL MOUNTING

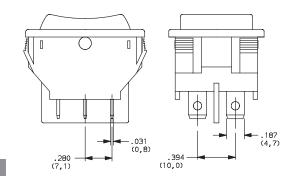


PANEL THICKNESS	"X"	"Y"	
0.030-0.049 (0,75-1,25)	1.190004 (30,2-0,1)	0.874+.004 (22,2+0,1)	
0.049-0.079 (1,25-2,0)	1.197004 (30,4-0,1)	0.874+.004 (22,2+0,1)	
0.079-0.118 (2,0-3,0)	1.213004 (30,8-0,1)	0.874+.004 (22,2+0,1)	

TERMINATION

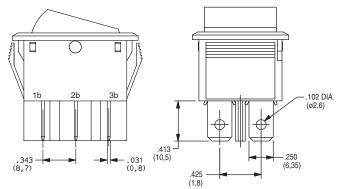
15 .187" QUICK CONNECT

< ודד



NOTE: Available with S1 & S1 mounting style and Q contact rating only.

05 .250" QUICK CONNECT



NOTE: Available with S3 & S4 mounting styles and QA contact rating, CN201 & CN202 switch functions only.

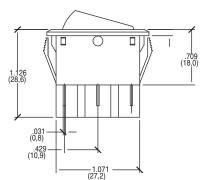
Third Angle Projection

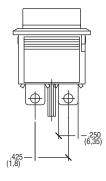
Dimensions are shown: Inch (mm) Specifications and dimensions subject to change

Rocker



07 SOLDER LUG





ACTUATOR MARKING

NONE NO MARKING


Hoi

D ON-OFF

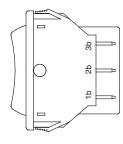
P o -



 \bigcirc



0



NOTE: Orientation of actuator marking and terminals.

CONTACT MATERIAL

OPTION CODE	RoHS COMPLIANT *	RoHS COMPATIBLE *	CONTACT AND TERMINAL MATERIAL	RATINGS	
Q	YES	YES	SILVER	DOWED	16 AMPS @ 125 VAC; 10 AMPS @ 250 VAC (UL/CSA)
QA*	YES	YES		POWER	16 AMPS @ 125 VAC, 1/8 HP @ 125 VAC; 10 AMPS @ 250 VAC, 1/3 HP @ 250 VAC (UL/CSA)

* Not available with CN203, CN205 & CN207 switch functions.

* Note: See Technical Data section of this catalog for RoHS compliant and compatible definitions and specifications.

 LAMP RATING

 (NONE) NO LAMP

 7 125 VAC 33KΩ NEON

 8 250 VAC 150kΩ NEON

 NOTE: Lamp rating for J3 & J8 actuator options.

 Improvide the projection

 Improvide the projection

 Dimensions are shown: Inch (mm)

 Specifications and dimensions subject to change